

IP [English] Dimensions Dimensions given in Inches

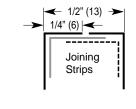
SPECIFICATION SHEET

Steel Register & Grille Multi-Panel Construction for 0° & 45° Fixed Deflection Return and Single & Double Deflection Supply Models

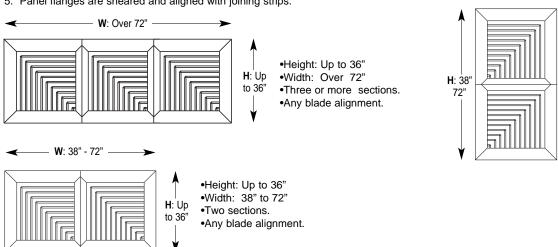
CARNES COMPANY, 448 S. Main St., P. O. Box 930040, Verona, WI. 53593-0040 Phone: 608/845-6411 Fax: 608/845-6504 E-Mail: carnes@carnes.com www.carnes.com

Multi-Panel In-line Construction _ Notes:

- 1. Maximum single panel width and height is 36" listed size regardless of blade alignment.
- 2. Panels are made in even inch increments unless specified
- 3. Front blade alignment is as pictured.
- 4. Grille height & width dimensions shown are listed size
- 5. Panel flanges are sheared and aligned with joining strips.



- •Height: 38-72" •Width: Up to 36"
- •Two Sections
- Any blade alignment
- •Height: Over 72"
- •Width: Up to 36"
- •Three or More Sections
- Any blade alignment

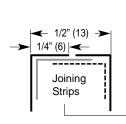


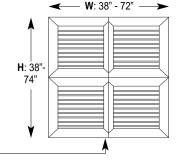
W: Up **W**: Up to 36" to 36" H: Over 72"

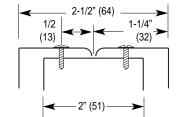
Multi-Panel Ganged Construction Notes:

- 1. Maximum single panel width is 36" listed size.
- 2. Maximum single panel height is 36" listed size.
- 3. Panels will be made in even inch increments unless specified otherwise.
- 4. Front blade alignment is always parallel to center
- 5. Either the vertical or horizontal joint can be sheared down, but not both.
- 6. The center support can be aligned vertically or horizontally, depending on blade alignment desired. It is shown here mounted horizontally.
- 7. Grille height and width dimensions shown are listed size dimensions.
- 8. Metric dimensions are shown in millimeters.

Wall Opening 2-3/8" (60)Duct Height Center Support installs flush with wall Wall Angle Duct Width







Cross-Sectional View of Center Support with Grilles Attached

Center Support Attachment to

COPYRIGHT © CARNES CO. 2013 ALL RIGHTS RESERVED

12010